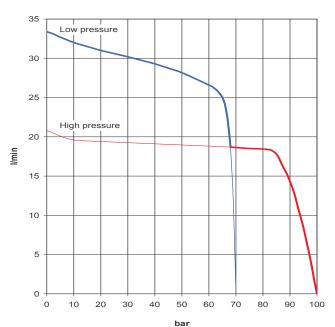
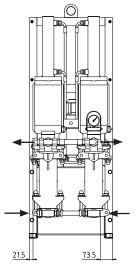
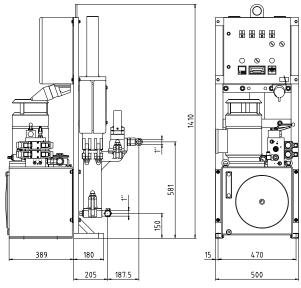
# Data sheet

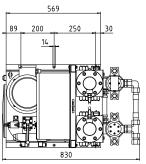


## **ZMP 625V**

| Plunger Ø                 |                | mm       | 65         |
|---------------------------|----------------|----------|------------|
| Capacity, max. (W/C = 1)  |                | m³/h     | 2          |
| Volume per stroke 100%    |                | ı        | 0.82       |
| Pressure, max.            |                | bar      | 100        |
| Pressure, min.            |                | bar      | 3          |
| Particle size, max.       |                | mm       | 5          |
| Oil content               |                | - 1      | 50         |
|                           | 50 Hz<br>60 Hz | kW<br>kW | 5.5<br>6.3 |
| Weight                    |                | kg       | 345        |
| Cooling water connection  |                | BSP      | 3/8 "      |
| Cooling water consumption |                | I/min    | 2 - 3      |
| Discharge                 |                | BSP      | 1"         |
| Suction                   |                | BSP      | 1"         |







GROUTING SYSTEMS HÄNY

### **GROUT PUMP ZMP 625V**

The ZMP 625V is a vertical double acting plunger pump, consisting of two ZMP 600 pump modules powered by a special hydraulic system. Due to the unique design of this system, the back or suction stroke is always carried out at high speed. The advantage of the fast suction stroke is that the grout passes the suction valve of the pump at relatively high velocity. Thus, heavy particles which tend to settle on the suction valve during the working stroke will be flushed away and the valve is always kept clear. Mixes with low water/cement ratios and sand particles of up to 5 mm in size do not create any problems.

The ZMP 625V is equipped with precise pressure and flow control valves which allow stepless pre-setting of both maximum pressure and flow independently. Whenever the pre-set pressure is reached, the pump automatically stops and maintains that pressure without fluctuations to ensure complete filling of the grout hole.

The hydraulic power pack is especially designed to power the hydraulic grout pump ZMP 625V. It comprises a hydraulic pump, safety valve, pressure and flow control valve, filter contamination gauge as well as temperature and oil level gauge. For continuous operation and warm climatic conditions the hydraulic power pack is provided with a water connection for the cooling of the hydraulic oil.

Simple operation, easy maintenance and cleaning, high quality and safety standards are some of the outstanding features of this pump. The vertical arrangement allows space saving installations in confined areas such as container plants etc.

#### **OPTIONAL:**

#### STROKE COUNTER

(re-settable)

#### REMOTE CONTROL

"ON - OFF" with 50 m of cable

#### REMOTE CONTROL

"ON - OFF" + Flow Control with 50 m of cable

#### **RADIO - REMOTE CONTROL**

Function "ON - OFF", range 50 - 100 m

#### **RADIO - REMOTE CONTROL**

Function "ON - OFF" + Flow Control, range 50 - 100 m

